This article was downloaded by:


On: 16 January 2011

Access details: Access Details: Free Access

Publisher Taylor & Francis

Informa Ltd Registered in England and Wales Registered Number: 1072954 Registered office: Mortimer House, 37-

41 Mortimer Street, London W1T 3JH, UK



Liquid Crystals Today

Publication details, including instructions for authors and subscription information: http://www.informaworld.com/smpp/title~content=t713681230

Editorial board page for "Liquid Crystals Today", Volume 8, Number 3

To cite this Article (1998) 'Editorial board page for "Liquid Crystals Today", Volume 8, Number 3', Liquid Crystals Today, 8: 3, a

To link to this Article: DOI: 10.1080/13583149808047710 URL: http://dx.doi.org/10.1080/13583149808047710

PLEASE SCROLL DOWN FOR ARTICLE

Full terms and conditions of use: http://www.informaworld.com/terms-and-conditions-of-access.pdf

This article may be used for research, teaching and private study purposes. Any substantial or systematic reproduction, re-distribution, re-selling, loan or sub-licensing, systematic supply or distribution in any form to anyone is expressly forbidden.


The publisher does not give any warranty express or implied or make any representation that the contents will be complete or accurate or up to date. The accuracy of any instructions, formulae and drug doses should be independently verified with primary sources. The publisher shall not be liable for any loss, actions, claims, proceedings, demand or costs or damages whatsoever or howsoever caused arising directly or indirectly in connection with or arising out of the use of this material.

INNOVATIVE TECHNOLOGY FOR AN INNOVATIVE INDUSTRY

Among the stages specifically designed for

liquid crystal applications is the newly improved LTS-E 350, the benefits of which include:


- Temperature range -196°C to 350°C
- Thermal response times < 1 second
- Accepts both liquid and solid samples
- Multi-pin electrical connections
- Clip-in liquid crystal cell carrier
- · Large sample area for display testing
- QC for thermochromic LC materials
- Linear shear inducing device
- Atmosphere control
- Extended internal manipulator travel



The RTVMS is a unique low cost image capture package that through time lapse photography allows on screen distinction of phase changes which are impossible to resolve with the human eye.

Some of the other features of the RTVMS include measurement functions, data overlay and storage, plus image enhancement.

Another new and valuable development to the RTVMS package is intensity measurement. This allows the picture intensity to be measured and plotted against temperatrure, thus a sequence of saved images can be aligned with the recorded data.



The optical DSC 600 is another one of Linkam's innovative inventions. The novel design of the single cell DSC eliminates baseline drift present in the more conventional two cell DSC systems.



Linkam are constantly improving on existing designs and introducing new products to its range, whatever your requirements please contact:

Linkam Scientific Instruments, 8 Epsom Downs Metro Ctr., Waterfield, Tadworth, Surrey, UK KT20 5HT.

+44 (0) 1737 363476 📾

+44 (0) 1737 363480

Email: info@linkam.co.uk

Web page: www.linkam.co.uk

The following have accepted positions on the Editorial Board of *Liquid Crystals Today*, and contributions, comments or suggestions may be submitted to any member of the Editorial Board.

EDITOR

Prof D Dunmur, Department of Chemistry, University of Southampton, Southampton SO17 1BJ, UK email: d.a.dunmur@soton.ac.uk

Dr B Bahadur Display Center Rockwell Collins Inc. 400 Collins Road Cedar Rapids Iowa 52498 USA

Prof V G Chigrinov Shulonikov Institute of Crystallography Russian Academy of Sciences Moscow 117 333 RUSSIA

Prof G P Crawford Division of Engineering Box D Brown University Providence RI 02912 USA

Prof G Galli Dipartimento di Chimica e Chimica Industriale Via Risorgimento 35 56126 Pisa Italy

Dr H Gleeson Department of Physics University of Manchester Manchester M13 9PL UK

Prof G W Gray Merck Industrial Chemicals Merck House Poole, Dorset BH15 1TD UK

Dr C Imrie Department of Chemistry University of Aberdeen Meston Walk Aberdeen AB9 24E UK

Dr H Kawamoto Sharp Corporation Technical Information Center Corporate Research and Development Group 2613-1 Ichinomoto-cho, Tenri Nara 632 JAPAN

Dr K Kondo Hitachi Research Laboratory Hitachi Limited 1–1, Ohmika-cho 7-chome Hitachi-shi 319–12 JAPAN

Dr Jacob Lin Picovue Electronics Ltd No 12, Lane 468, Sec 2, Chien-Hsing Road Hsin-Fung, Hsin-chu Taiwan ROC

Prof G R Luckhurst Department of Chemistry University of Southampton Southampton SO17 1BJ UK

Prof P Palffy-Muhoray Liquid Crystal Institute Kent State University Kent Ohio 44242 USA

Prof J S Patel
Department of Physics
The Pennsylvania State University
215 Davey Laboratory
University Park
PA 16802-6301
USA

Dr S J Picken Akzo Nobel Central Research Physical Chemistry and Mathematics Department PO Box 9600 6800 SB Arnhem The Netherlands

Prof H Stegemeyer Institute of Physical Chemistry University of Paderborn D-33095 Paderborn, Germany

Dr H Toriumi
Dept of Chemistry
College of Arts and Sciences
University of Tokyo
Komaba
Meguro
Tokyo 153 Japan
Prof M Warenghem
CRUAL

Faculte des Sciences J Perrin rue J Souvraz SP18 F-62 307 Lens Cedex FRANCE

Prof Qi-Feng Zhou Department of Chemistry Peking University Beijing 100871 PR CHINA

For subscriptions, back issues, advertising etc please see page 2.